





2. Get card ,card tubes , wood skewer, a straw and glue stick

> 4.Cut out battlement templates to stick to card tubes







1a.Print PDF 3 and 4



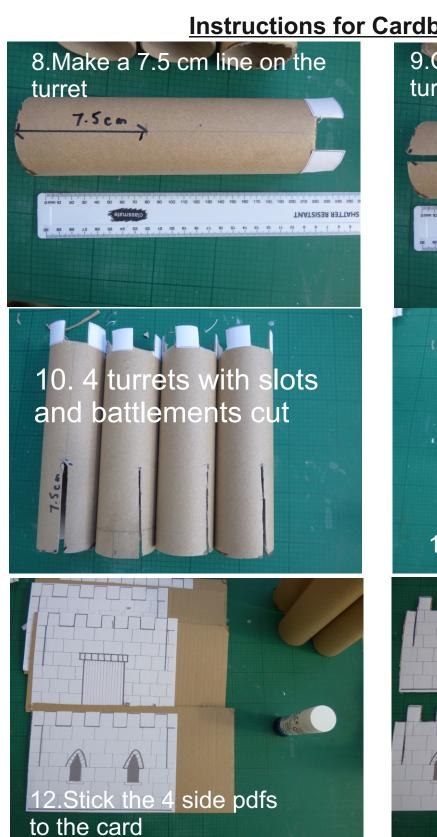



3. Get 4 card rolls and check diameter of rolls so that the templates are correct for the card tubes you have 45mm or 50mm

# 5. Stick templates to card rolls




7 mark a line on card tube inbetween the turrets.





14.Slot the front and back to the turrets



15.Turn over and mark other slot



Dem 1 2 3 4 5 6 7 8 8 10 11 12 SHATTER RESISTANT

190 500 510 550 530 540 520 590 500 500 500 300

17.Get string, wooden skewer and straw and sellotape



21.Thread string through holes as photo.

23.Stick them to card







