Bella Visits the Vet by Katy Pike and Molly Sage

Before Reading:

First: Talk about the theme

- Ask what they can see on the front cover.
- Make links to their own experience.
 - What do the words 'work' + 'job' mean?
 - **List** the **jobs** they know
 - **Name** the **jobs** <u>Mr. Tumble</u> tries [see video link on slide 2]

Next: **Predict** – What job is this book about? What do they know about this job?


Then: <u>Listen along</u> and <u>talk about</u> the detail in the pictures. The story is in words and symbols to help your child join in and practise their reading skills.

<u>Finally</u>: Complete the **task sheets**.


Extension Work: A Farmer's Life for Me -

Focus: Jobs on a farm. [We've made a video of this to help.]

[See next powerpoint - W9 WoW Farmers Life as]





Extra Help / Signing Practise:
There is a **signed version** of this story for you to join in with **on our website**.

































It's time for your check up.



is vet










Bella doesn't want to go in the pet carrier.

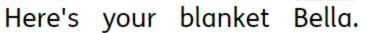


















It will make you feel safe.







Bella wants to get out.











Bella wants to talk to the parrot.











Bella wants to talk to the rabbit.





Challenge Question: Why does Bella want to hide?















t's our turn Bella. The vet is ready to see



















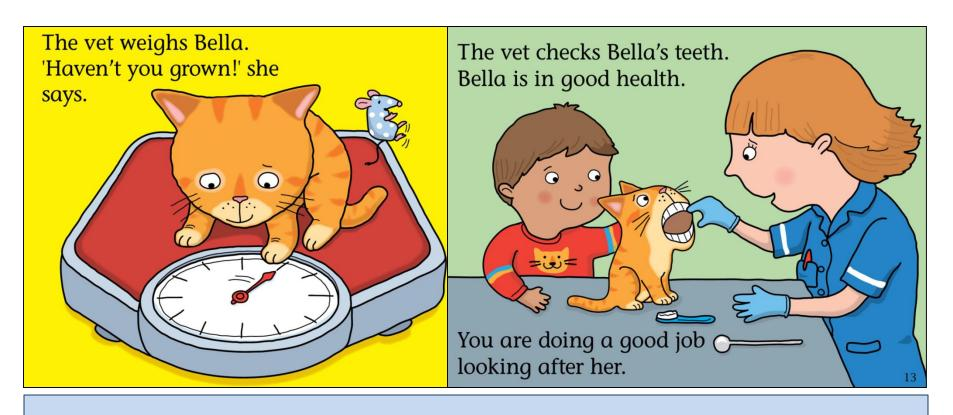


The vet listens to Bella's heartbeat.


She looks

in


Bella's eyes and

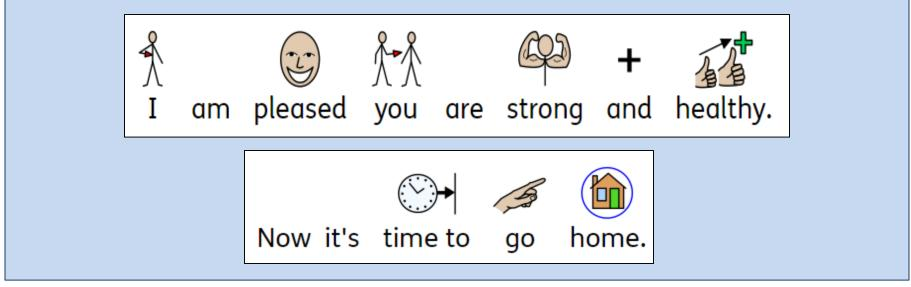





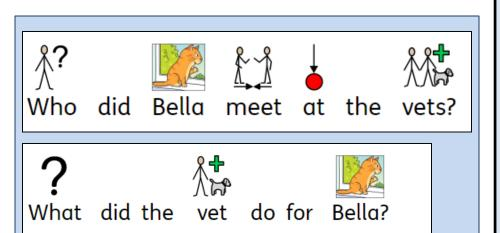












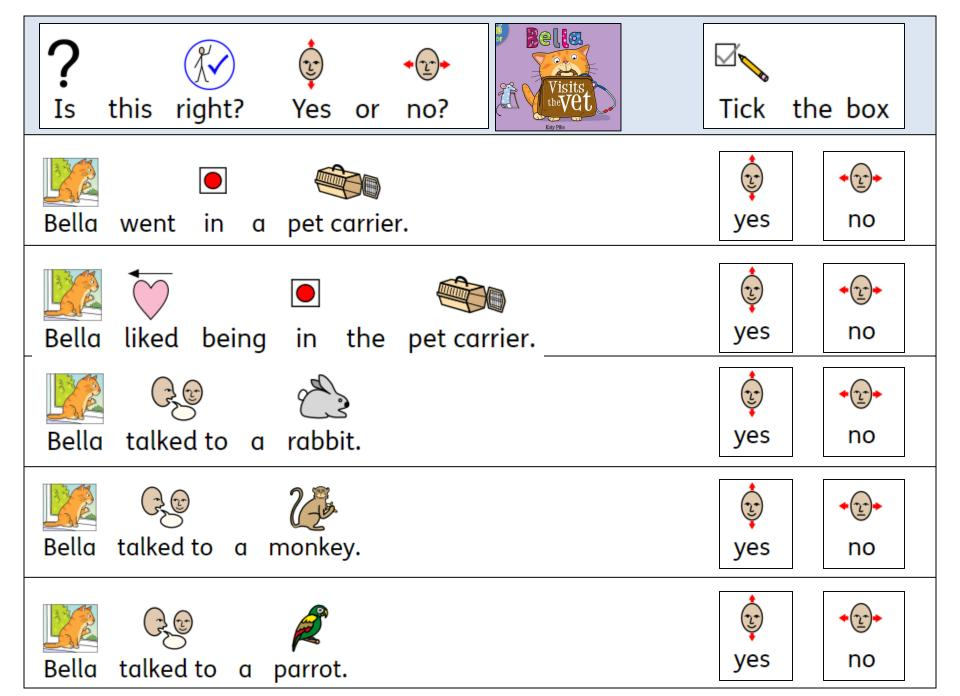
After Reading:

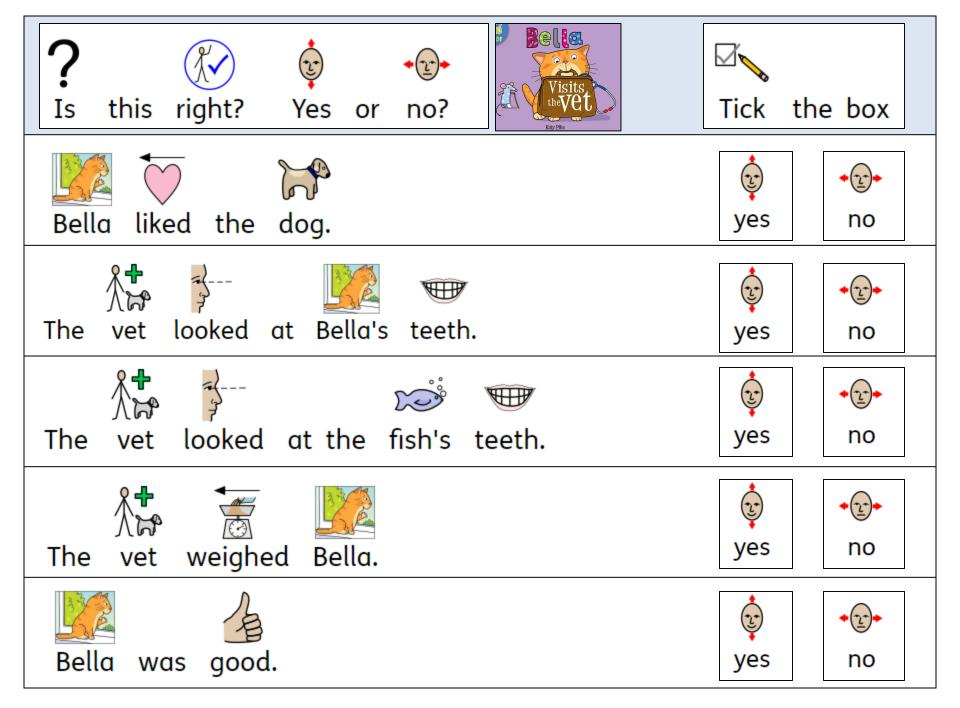
Check Understanding:

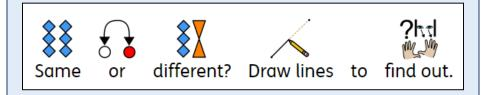
- Read and/or talk about your
 favourite page look at the <u>detail</u>.
- Talk about –at the vets...
 - Who did Bella see?
 - What did the vet do for Bella?

Activities to Build Core Skills:

- <u>Is this right?</u> [slides 13 -14] check understanding
- Observational Skills [slide 15] what is the same/ different?
- <u>Colour + describe</u> [slides 16 19] fine motor work, language builder, sentence work.
- Final watch + talk about [slide 20]
 Video a kitten visiting the vet








Build observational and language skills. Use the words 'same' and 'different'. Encourage the learner to point to the pictures and their body.

























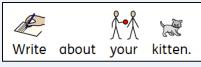













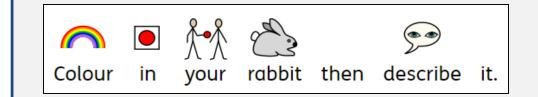





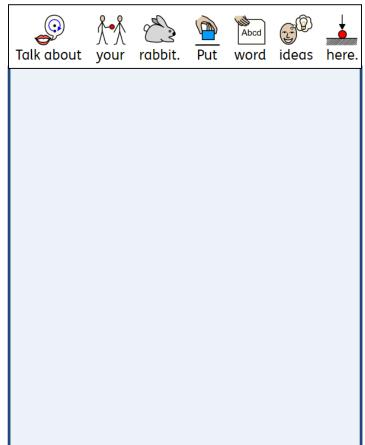




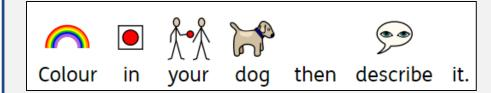































kitten has a check up at the vets.